Fourth Quarter 2023 Financial Results Supplement

February 14, 2024

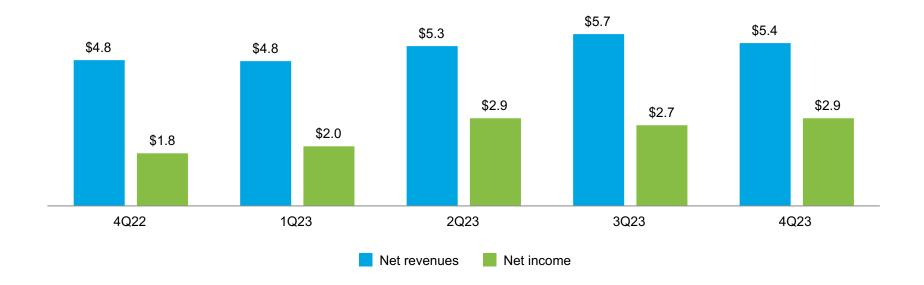


Financial Highlights



Net revenues and net income

\$ Billions



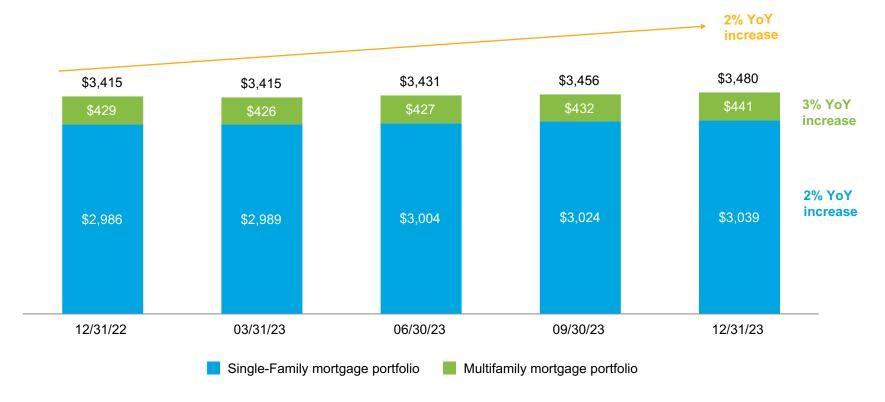
- **Net income** of \$2.9 billion for the fourth quarter of 2023, an increase of 65% year-over-year, primarily driven by higher net revenues and a credit reserve release in Single-Family in the fourth quarter of 2023 compared to a credit reserve build in Single-Family in the fourth quarter of 2022.
- **Net revenues** of \$5.4 billion for the fourth quarter of 2023, an increase of 11% year-over-year, driven by higher net interest income and non-interest income.

Mortgage Portfolio Balances



Mortgage portfolio¹

UPB in \$ Billions



• **Total mortgage portfolio** increased 2% year-over-year to \$3.5 trillion, driven by a 2% increase in the Single-Family mortgage portfolio and a 3% increase in the Multifamily mortgage portfolio.

Conservatorship Matters

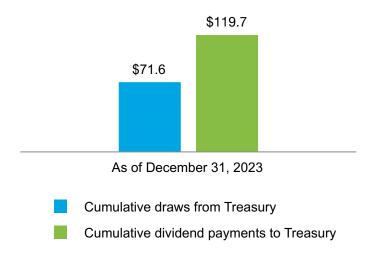


Net worth, liquidation preference, and Treasury funding commitment

\$ Billions



Draws and dividend payments \$ Billions

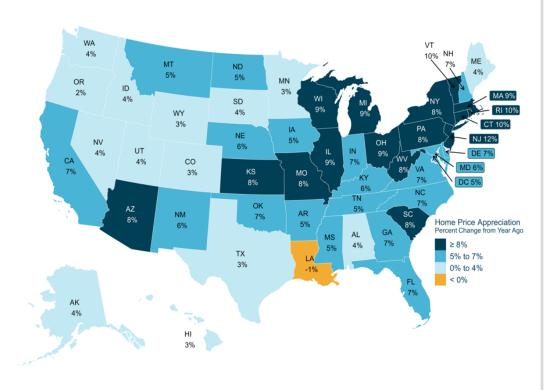


Pursuant to the Purchase Agreement, Freddie Mac will not be required to pay a dividend to Treasury until it has built sufficient capital to meet the capital requirements and buffers set forth in the Enterprise Regulatory Capital Framework (ERCF).

Key Economic Indicators



National home prices increased by an average of 6.6% over the past year



Quarterly ending interest rates

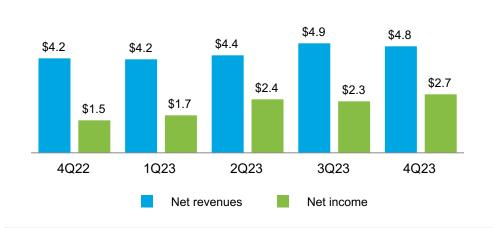


SOFR interest rates are 30-day average rates.

Single-Family Financial Highlights and Key Metrics

Net revenues and net income

\$ Billions



New business activity

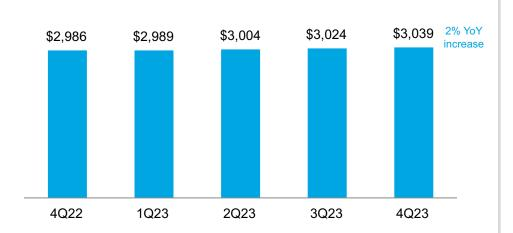
UPB in \$ Billions



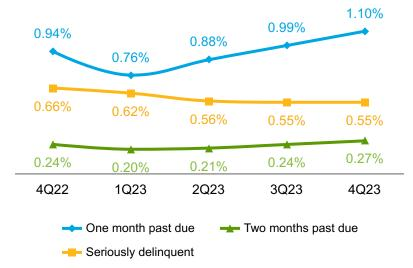


Mortgage portfolio

UPB in \$ Billions



Delinquency rates

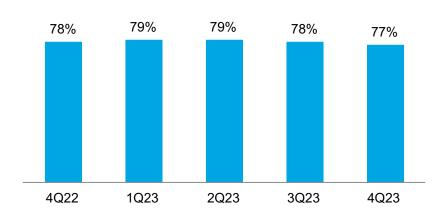


6

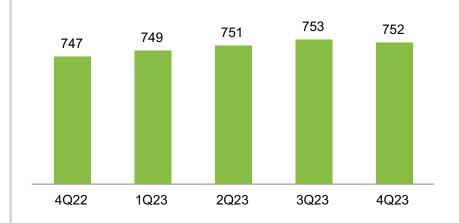
Single-Family Loan Purchase Credit Characteristics



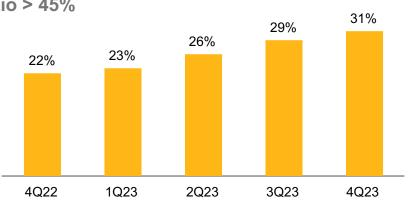
Weighted average original loan-to-value ratio (OLTV)



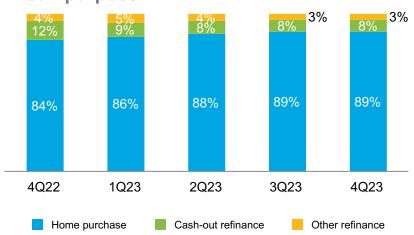
Weighted average original credit score



New business activity with debt-to-income ratio > 45%



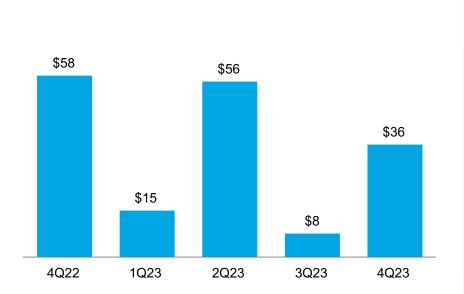
Loan purpose



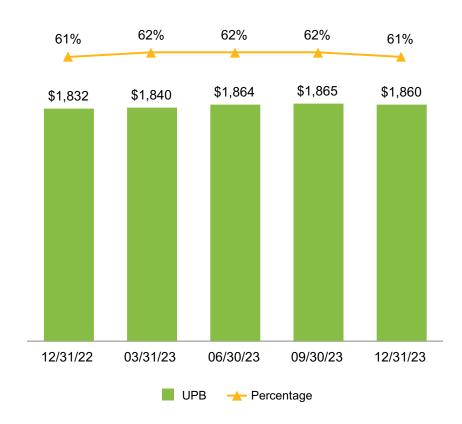
Single-Family Credit Risk Transfer



UPB covered by new CRT issuance \$ Billions



Mortgage portfolio with credit enhancement UPB in \$ Billions



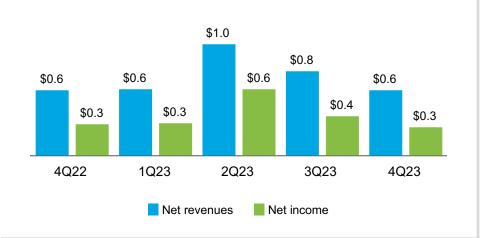
3

Multifamily Financial Highlights and Key Metrics



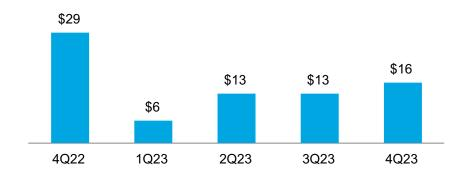
Net revenues and net income

\$ Billions



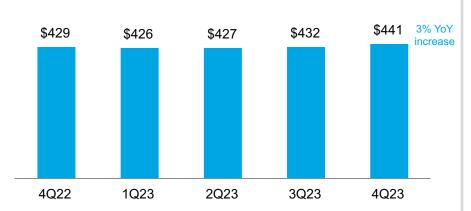
New business activity

UPB in \$ Billions

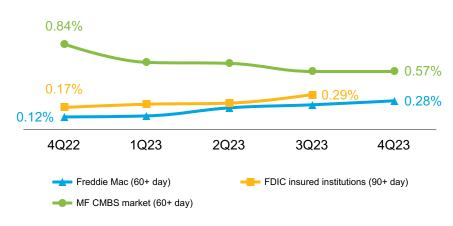


Mortgage portfolio

UPB in \$ Billions



Multifamily delinquency rates



The delinquency rate for FDIC insured institutions is as of September 30, 2023 (latest available information). The MF CMBS market delinquency rate as of September 30, 2023 has been updated to reflect revised historical data.

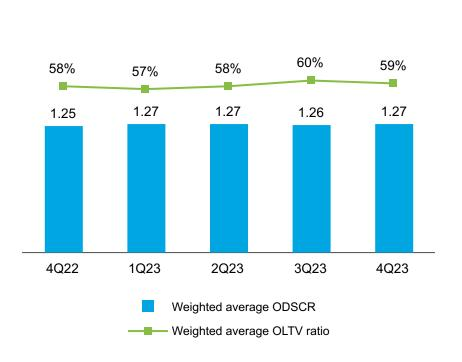
eddio Maa

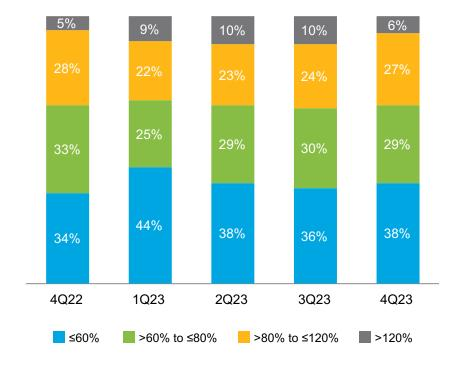
Multifamily New Business Characteristics



Weighted average original debt service coverage ratio (ODSCR) and weighted average OLTV ratio







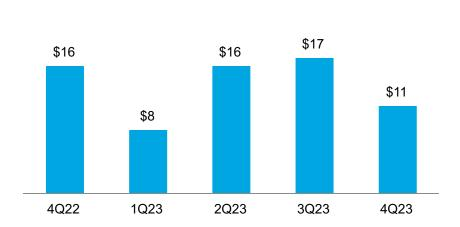
reddie Mac

Multifamily Credit Risk Transfer



UPB covered by new CRT issuance

\$ Billions



Mortgage portfolio with credit enhancement UPB in \$ Billions

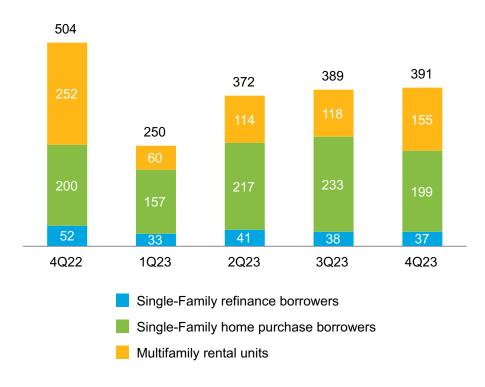


Housing Market Support

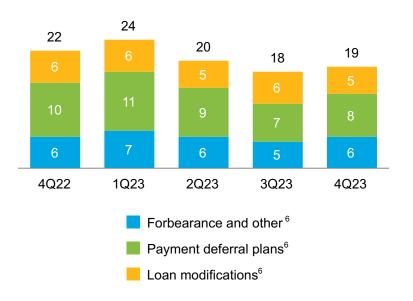


Number of families Freddie Mac helped to own or rent a home⁴

In Thousands



Number of Single-Family loan workouts⁵ In Thousands



Other includes repayment plans and foreclosure alternatives.

Endnotes



- 1 Based on unpaid principal balances (UPB) of mortgage loans held-for-investment, mortgage loans held-for-sale, and mortgage loans underlying our mortgage-related guarantees.
- 2 Includes the initial \$1 billion liquidation preference of the senior preferred stock issued to Treasury in September 2008, the \$71.6 billion of draws from Treasury, and the \$44.7 billion in increases to our Net Worth Amount pursuant to the Purchase Agreement.
- 3 Represents the estimated average rate of guarantee fees for new acquisitions during the period assuming amortization of upfront fees using the estimated life of the related loans rather than the original contractual maturity date of the related loans. Net of the legislated 10 basis point fee remitted to Treasury pursuant to the Temporary Payroll Tax Cut Continuation Act of 2011 as extended by the Infrastructure Investment and Jobs Act.
- 4 Based on the company's purchases of loans and issuances of mortgage-related securities. For the periods presented, a single-family borrower may be counted more than once if the company purchased more than one loan (purchase or refinance mortgage) relating to the same borrower. For Multifamily, rental units include units financed by supplemental loans.
- 5 Consists of both home retention actions and foreclosure alternatives.
- 6 Categories are not mutually exclusive, and a borrower in one category may also be included in another category in the same or another period. For example, a borrower helped through a home retention action in one period may subsequently lose his or her home through a foreclosure alternative in a later period.

Safe Harbor Statements



Freddie Mac obligations

Freddie Mac's securities are obligations of Freddie Mac only. The securities, including any interest or return of discount on the securities, are not guaranteed by and are not debts or obligations of the United States or any federal agency or instrumentality other than Freddie Mac.

No offer or solicitation of securities

This presentation includes information related to, or referenced in the offering documentation for, certain Freddie Mac securities, including offering circulars and related supplements and agreements. Freddie Mac securities may not be eligible for offer or sale in certain jurisdictions or to certain persons. This information is provided for your general information only, is current only as of its specified date and does not constitute an offer to sell or a solicitation of an offer to buy securities. The information does not constitute a sufficient basis for making a decision with respect to the purchase or sale of any security. All information regarding or relating to Freddie Mac securities is qualified in its entirety by the relevant offering circular and any related supplements. Investors should review the relevant offering circular and any related supplements before making a decision with respect to the purchase or sale of any security. In addition, before purchasing any security, please consult your legal and financial advisors for information about and analysis of the security, its risks and its suitability as an investment in your particular circumstances.

Forward-looking statements

Freddie Mac's presentations may contain forward-looking statements, which may include statements pertaining to the conservatorship, the company's current expectations and objectives for its Single-Family and Multifamily segments, its efforts to assist the housing market, liquidity and capital management, economic and market conditions and trends including, but not limited to, changes in observed and forecasted house price appreciation, its market share, the effect of legislative and regulatory developments and new accounting guidance, the credit quality of loans the company owns or guarantees, the costs and benefits of the company's CRT transactions. the impact of banking crises or failures, the effects of natural disasters, other catastrophic events, and significant climate change effects and actions taken in response thereto on its business, results of operations, and financial condition. Forward-looking statements involve known and unknown risks and uncertainties, some of which are beyond the company's control. Management's expectations for the company's future necessarily involve a number of assumptions, judgments, and estimates, and various factors, including changes in economic and market conditions, liquidity, mortgage spreads, credit outlook, actions by the U.S. government (including FHFA, Treasury, and Congress) and state and local governments, changes in the fiscal and monetary policies of the Federal Reserve, the impact of any downgrade in our credit ratings or those of the U.S. government, and the impacts of legislation or regulations and new or amended accounting guidance, that could cause actual results to differ materially from these expectations. These assumptions, judgments, estimates and factors are discussed in the company's Annual Report on Form 10-K for the year ended December 31, 2023, which is available on the Investor Relations page of the company's website at www.freddiemac.com and the SEC's website at www.sec.gov. The company undertakes no obligation to update forward-looking statements it makes to reflect events or circumstances occurring after the date of this presentation.