# Second Quarter 2023 Financial Results Supplement

August 2, 2023

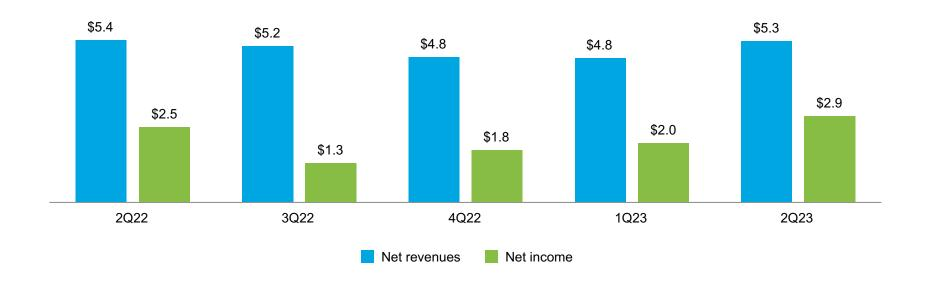


# Financial Highlights



#### Net revenues and net income

\$ Billions



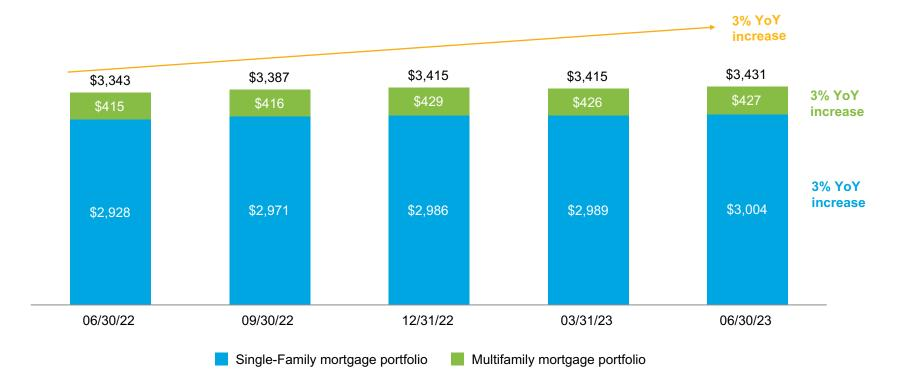
- **Net income** of \$2.9 billion for the second quarter of 2023, an increase of 20% year-over-year, with the increase primarily driven by a credit reserve release in Single-Family.
- **Net revenues** of \$5.3 billion for the second quarter of 2023, a decrease of 1% year-over-year, as lower net interest income was partially offset by an increase in non-interest income.

# Mortgage Portfolio Balances



## Mortgage portfolio<sup>1</sup>

**UPB** in \$ Billions



• **Total mortgage portfolio** increased 3% year-over-year to \$3.4 trillion, driven by a 3% increase in both the Single-Family mortgage portfolio and in the Multifamily mortgage portfolio.

# **Conservatorship Matters**

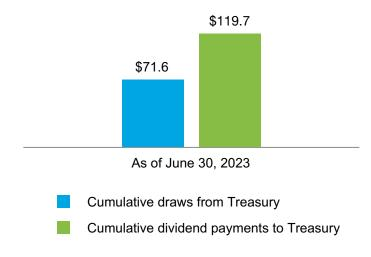


# Net worth, liquidation preference, and Treasury funding commitment

\$ Billions



# **Draws and dividend payments** \$ Billions



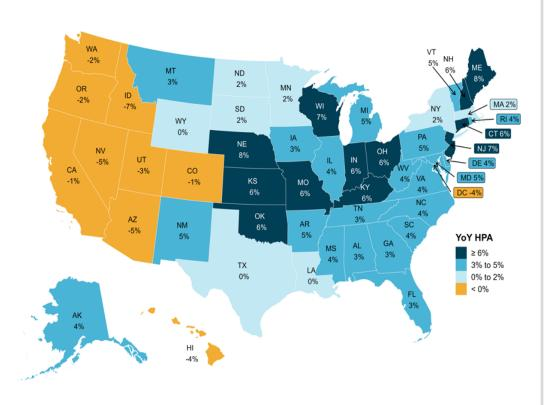
Pursuant to the Purchase Agreement, Freddie Mac will not be required to pay a dividend to Treasury until it has built sufficient capital to meet the capital requirements and buffers set forth in the Enterprise Regulatory Capital Framework (ERCF).

© Freddie Mac

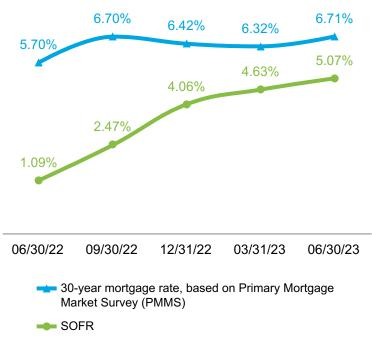
# **Key Economic Indicators**



National home prices increased by an average of 1.7% over the past year



### **Quarterly ending interest rates**

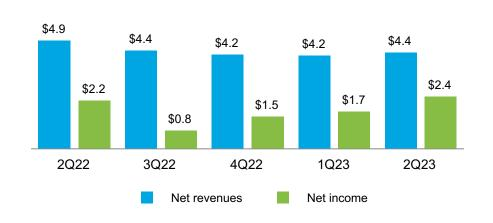


SOFR interest rates are 30-day average rates.

# Single-Family Financial Highlights and Key Metrics

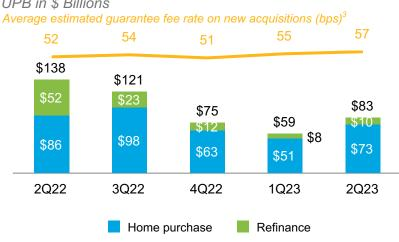
### Net revenues and net income

\$ Billions



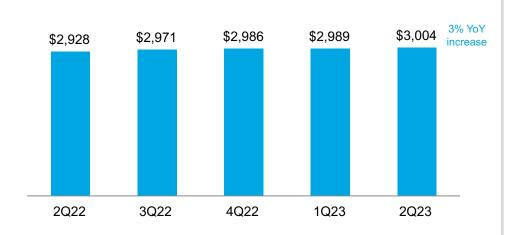
## New business activity

**UPB** in \$ Billions

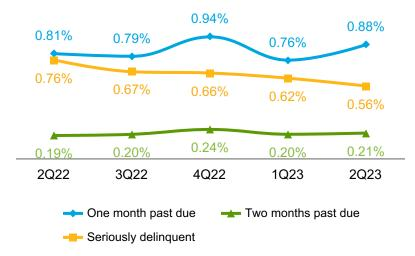


## Mortgage portfolio

**UPB** in \$ Billions



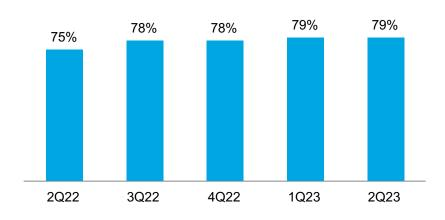
## **Delinquency rates**



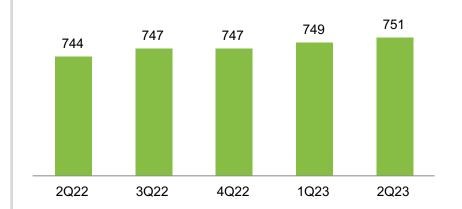
# Single-Family Loan Purchase Credit Characteristics



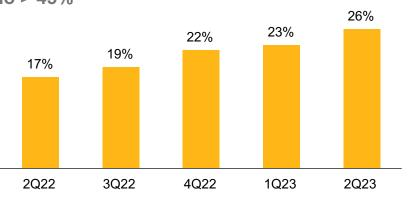
# Weighted average original loan-to-value ratio (OLTV)



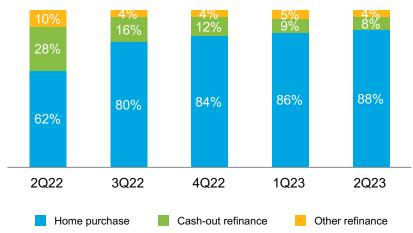
## Weighted average original credit score



# New business activity with debt-to-income ratio > 45%



## Loan purpose



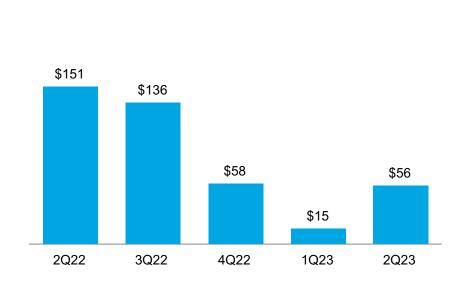
\_

# Single-Family Credit Risk Transfer

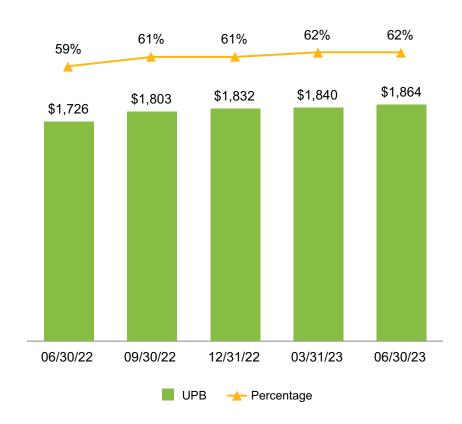


# **UPB covered by new CRT issuance** \$ Billions

#### \$ DIIIIOUS



# Mortgage portfolio with credit enhancement UPB in \$ Billions



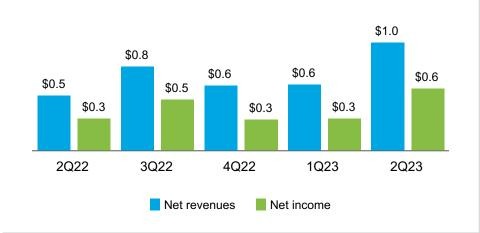
3

# Multifamily Financial Highlights and Key Metrics



### Net revenues and net income

\$ Billions



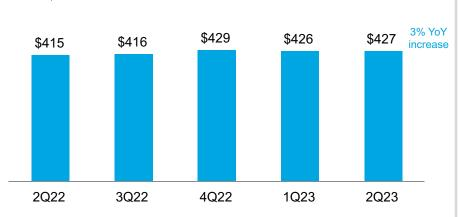
# New business activity

\$ Billions

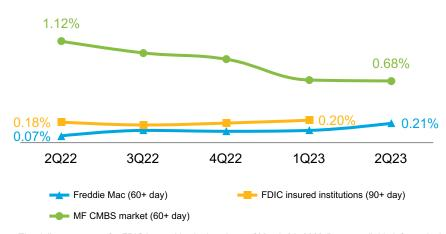


## Mortgage portfolio

**UPB** in \$ Billions



### **Multifamily delinquency rates**



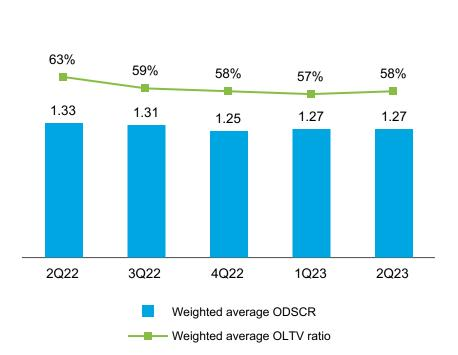
The delinquency rate for FDIC insured institutions is as of March 31, 2023 (latest available information).

Control Man

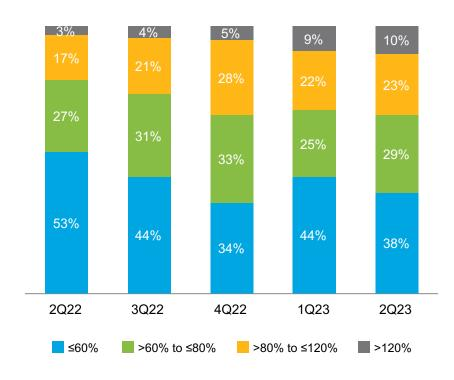
# Multifamily New Business Characteristics



Weighted average original debt service coverage ratio (ODSCR) and weighted average OLTV ratio



# Acquisitions of units by area median income (AMI) (% of eligible units acquired)



First quarter 2023 data revised to reflect results based on updated annual median income data provided by FHFA in the second quarter of 2023.

Freddie Mac

# Multifamily Credit Risk Transfer



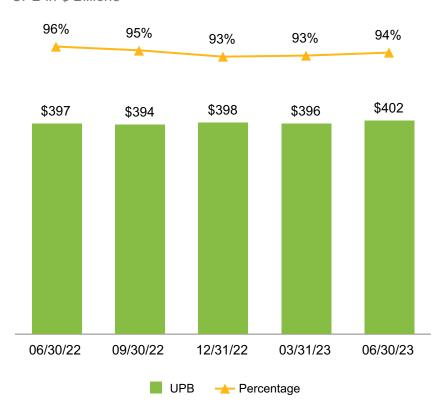
## **UPB** covered by new CRT issuance

\$ Billions



# Mortgage portfolio with credit enhancement

**UPB** in \$ Billions



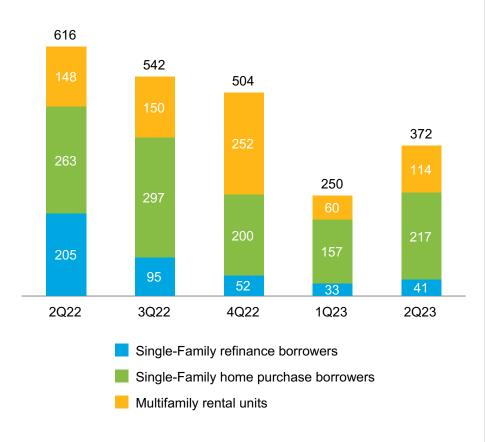
4.

# **Housing Market Support**

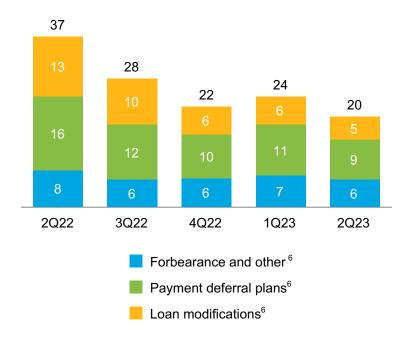


# Number of families Freddie Mac helped to own or rent a home<sup>4</sup>

In Thousands



# Number of Single-Family loan workouts<sup>5</sup> In Thousands



Other includes repayment plans and foreclosure alternatives.

P Freddie Mac

### **Endnotes**



- 1 Based on unpaid principal balances (UPB) of mortgage loans held-for-investment, mortgage loans held-for-sale, and mortgage loans underlying our mortgage-related guarantees.
- 2 Includes the initial \$1 billion liquidation preference of the senior preferred stock issued to Treasury in September 2008, the \$71.6 billion of draws from Treasury, and the \$39.1 billion in increases to our Net Worth Amount pursuant to the Purchase Agreement.
- 3 Represents the estimated average rate of guarantee fees for new acquisitions during the period assuming amortization of upfront fees using the estimated life of the related loans rather than the original contractual maturity date of the related loans. Net of the legislated 10 basis point fee remitted to Treasury pursuant to the Temporary Payroll Tax Cut Continuation Act of 2011 as extended by the Infrastructure Investment and Jobs Act.
- 4 Based on the company's purchases of loans and issuances of mortgage-related securities. For the periods presented, a single-family borrower may be counted more than once if the company purchased more than one loan (purchase or refinance mortgage) relating to the same borrower. For Multifamily, rental units include units financed by supplemental loans.
- 5 Consists of both home retention actions and foreclosure alternatives.
- 6 Categories are not mutually exclusive, and a borrower in one category may also be included in another category in the same or another period. For example, a borrower helped through a home retention action in one period may subsequently lose his or her home through a foreclosure alternative in a later period.

© Freddie Mac

## **Safe Harbor Statements**



#### Freddie Mac obligations

Freddie Mac's securities are obligations of Freddie Mac only. The securities, including any interest or return of discount on the securities, are not guaranteed by and are not debts or obligations of the United States or any federal agency or instrumentality other than Freddie Mac.

#### No offer or solicitation of securities

This presentation includes information related to, or referenced in the offering documentation for, certain Freddie Mac securities, including offering circulars and related supplements and agreements. Freddie Mac securities may not be eligible for offer or sale in certain jurisdictions or to certain persons. This information is provided for your general information only, is current only as of its specified date and does not constitute an offer to sell or a solicitation of an offer to buy securities. The information does not constitute a sufficient basis for making a decision with respect to the purchase or sale of any security. All information regarding or relating to Freddie Mac securities is qualified in its entirety by the relevant offering circular and any related supplements. Investors should review the relevant offering circular and any related supplements before making a decision with respect to the purchase or sale of any security. In addition, before purchasing any security, please consult your legal and financial advisors for information about and analysis of the security, its risks and its suitability as an investment in your particular circumstances.

#### Forward-looking statements

Freddie Mac's presentations may contain forward-looking statements, which may include statements pertaining to the conservatorship, the company's current expectations and objectives for its Single-Family and Multifamily segments, its efforts to assist the housing market, liquidity and capital management, economic and market conditions and trends including, but not limited to, changes in observed and forecasted house price appreciation, its market share, the effect of legislative and regulatory developments and new accounting guidance, the credit quality of loans the company owns or guarantees, the costs and benefits of the company's CRT transactions. bank crises or failures, the effects of natural disasters, other catastrophic events, and significant climate change effects and actions taken in response thereto on its business, results of operations, and financial condition. Forward-looking statements involve known and unknown risks and uncertainties, some of which are beyond the company's control. Management's expectations for the company's future necessarily involve a number of assumptions, judgments, and estimates, and various factors, including changes in economic and market conditions, liquidity, mortgage spreads, credit outlook, actions by the U.S. government (including FHFA, Treasury, and Congress) and state and local governments, changes in the fiscal and monetary policies of the Federal Reserve, and the impacts of legislation or regulations and new or amended accounting guidance, that could cause actual results to differ materially from these expectations. These assumptions, judgments, estimates and factors are discussed in the company's Annual Report on Form 10-K for the year ended December 31, 2022, Quarterly Reports on Form 10-Q for the quarters ended March 31, 2023 and June 30, 2023, and Current Reports on Form 8-K, which are available on the Investor Relations page of the company's website at www.freddiemac.com and the SEC's website at www.sec.gov. The company undertakes no obligation to update forward-looking statements it makes to reflect events or circumstances occurring after the date of this presentation.

© Freddie Mac